

Component Side Shown Tolerance ±0.05mm

*1.02(2C) *@1.02*3=3.06(4C) *@1.02*5=5.10(6C)

*13.2

9.90

NOTES:

ELECTRICAL:

1. VOLTAGE RATING : 150 VAC RMS.

2. CURRENT RATING : 1.5 AMP.

3. CONTACT RESISTANCE : 20 MILLIOHMS MAX.

4. INSULATION RESISTANCE: 1000 MEGOHMS MIN @ 500 VDC. 5. DIELECTRIC STRENGTH: 1000 VAC RMS 60Hz, 1MIN.

MECHANICAL:

: PBT GLASS FILLED POLYESTER UL94V-0. COLOR GRAY 1. HOUSING MATERIAL

2. CONTACT MATERIAL : PHOSPHOR BRONZE Ø0.46mm. : GOLD PLATING OVER NICKEL. 3. PLATING

: 750 CYCLES MIN. 4. OPERATING LIFE 5. PCB RETENTION PRE-SOLDER: 1 LB MIN. 6. PCB RETENTION POST-SOLDER: 10 LBS MIN.

ENVIRONMENTAL:

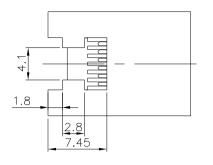
- 1. STORAGE TEMPERATURE : -40°C TO +85°C. 2. OPERATION TEMPERATURE: -40°C TO +85°C.
- 3. WAVE SOLDERING TEMPERATURE: 230-250°C(3-5 SECONDS).

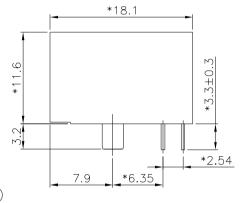
4. RoHS COMPLIANT.

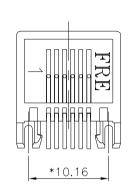
MATES WITH MODULAR PLUG CONFORMING TO

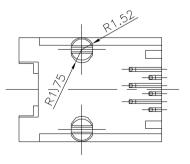
FCC PART 68, SUBPART F.

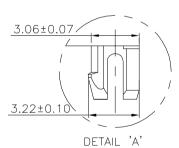
| PART NUMBER | CONTACT | COLOR | GOLD PLATING |
|----------------|---------|-------|--------------|
| E5362-300NG2-L | 2 | GRAY | 6u" |
| E5364-300NG2-L | 4 | GRAY | 6u" |
| E5366-300NG2-L | 6 | GRAY | 6u" |











| | MM (INCH) TOLERANCES EXCEPT AS NOTED | | RoHS Compliant | | | | | | | |
|----------------|--|-------------|-------------------------------|-------------------------|----------------------|--|------------|-------|---|--|
| DETACHED LISTS | MM .0 ± 0.2 .00 ± 0.15 .000 ± 0.075 | ± ± ± | TITLE 11.5mm SIDE PCB JACK 6P | | | | | | | |
| DETA | ANGLES ± 0.5 DFTO Cothy DATE 08/21/2006 | | | DRAWING NO. CE533A42-LC | | | size A3 | REV O | | |
| | THIRD ANGLE PROJECTION | | SCALE : 3:1 | | DO NOT SCALE DRAWING | | SHEET 1 | OF | 1 | |

Mouser Electronics

Authorized Distributor

Click to View Pricing, Inventory, Delivery & Lifecycle Information:

Pulse:

E5362-300NG2-L