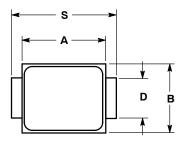
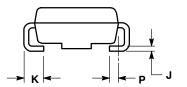


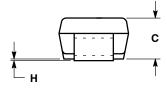
SMB CASE 403C-01 **ISSUE A**

DATE 01/02/2000









NOTES: 1. DIMENSIONING AND TOLERANCING PER ANSI Y14.5M, 1982. 2. CONTROLLING DIMENSION: INCH. 3. D DIMENSION SHALL BE MEASURED WITHIN DIMENSION P.

	INCHES		MILLIMETERS	
DIM	MIN	MAX	MIN	MAX
Α	0.160	0.180	4.06	4.57
В	0.130	0.150	3.30	3.81
С	0.075	0.095	1.90	2.41
D	0.077	0.083	1.96	2.11
Н	0.0020	0.0060	0.051	0.152
J	0.006	0.012	0.15	0.30
Κ	0.030	0.050	0.76	1.27
Р	0.020 REF		0.51 REF	
S	0.205	0.220	5.21	5.59

MARKING DIAGRAM



= Specific Device Code XXXX = Year Y WW = Work Week

DOCUMENT NUMBER:	98ARB18918C	Electronic versions are uncontrolled except when accessed directly from the Document Repository. Printed versions are uncontrolled except when stamped "CONTROLLED COPY" in red.			
DESCRIPTION:	SMB		PAGE 1 OF 1		
ON Semiconductor and (ii) are trademarks of Semiconductor Components Industries, LLC dba ON Semiconductor or its subsidiaries in the United States and/or other countries. ON Semiconductor reserves the right to make changes without further notice to any products herein. ON Semiconductor makes no warranty, representation or guarantee regarding the suitability of its products for any particular purpose, nor does ON Semiconductor assume any liability arising out of the application or use of any product or circuit, and specifically disclaims any and all liability, including without limitation special, consequential or incidental damages. ON Semiconductor does not convey any license under its patent rights nor the					